## **AQUAMOP EXTRA-FLAT 3 AND 5 M<sup>3</sup>**

RAINWATER HARVESTING TANK
POLYETHYLENE (PE)
IN-GROUND OR ABOVE-GROUND INSTALLATION



Give the best back to earth

# 6022-PLA

Extra flat tank 3m3

## 1 Technical definition

The rainwater harvesting system collects and stores roof water, which is then made available to the user via a pumping system.

Collected water flows into the tank by first passing through a downspout filter and then the tank filter, which has a filtration fineness of less than 1 mm.

An anti-settling device prevents the heaviest fine matter from being resuspended after settling. When the tank is full, excess water is returned to the collection network or to an overflow. A pumping device is required for easy operation (optional). Extra-flat tank made of linear medium-density polyethylene

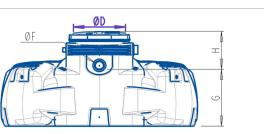
## 2 Maintenance

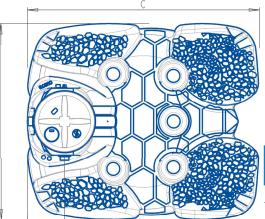
- · Inlet filter cleaning
- · Check condition of suction strainer
- Emptying: complete emptying at the end of summer, with cleaning and suction of deposits at the bottom of the tank before refilling in winter.

# 3 Water requirements - A family with 4 children

	Potuson 74 and 111 m2/year
Washing machine	from 11 to 18 <sup>m3/year</sup>
Cleaning/washing floors	3 <sup>m3/year</sup>
WC	from 30 to 60 <sup>m3/year</sup>
Watering	30 <sup>m3/year</sup>







 $\Box$ 



## 4 Installation

SIMOP extra-flat tanks can be installed above or below ground. In the latter case, please refer to the PHPEPLA installation instructions.

#### 5 Fence

A reinforced concrete slab must be laid to ensure the passage of vehicles. If this is not possible, provide fencing around the structure.

- 1. Fork passage
- 2. Handling rings/ anchorage belt
- 3. Handle for manual handling (3m3 version only)
- Drilling zone for twinning
   (2 zones available per tank)

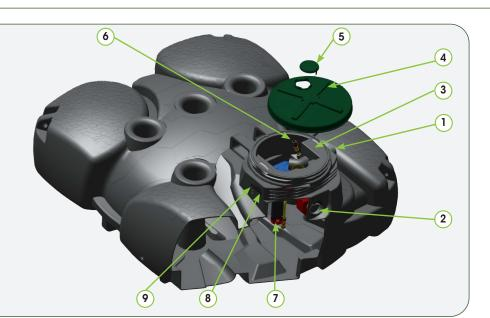
ų,										
Reference	Volume	А	В	С	ø D	E (inlet thread)	ø F	н	G (outlet thread)	W
OFDL AT// 000/02	2000	1000	0000	2700	/00	0.40	100	420	//0	

# **AQUAMOP EXTRA-FLAT 3 AND 5 M<sup>3</sup>**

RAINWATER HARVESTING TANK POLYETHYLENE (PE) IN-GROUND OR ABOVE-GROUND INSTALLATION



- 2. DN100 outlet
- 3. Collector system with handles, including fixed 5mm filter and removable 1mm mesh basket
- 4. Screw-on lid
- 5. Access hatch for quick connection
- 6. Integrated discharge kit, quick-fit coupling with valve for connection to DN19 pipe for submersible pump with 1" thread.
- 7. Anti-burrow tube
- 8. Drilling with DN25/32 porthole seal for submerged pump electrical cable entry
- Hole with DN50/63 porthole seal for suction tube passage (to be used if KPI-1/KASP6/KRAL32-1 kit is connected)







6 Opti	T	
PP58/06-1	Submersible and surface pumps	See FT 6032
PP58/11-1	Pumping with manager	
CA3/10/3T/2	Set of 2 3-ton anchoring belts for 3, 4, 5 and 6 m pits <sup>3</sup>	
FDG12	Simplified downspout filter	
FGU11	UV filtration system	
RH2/6031	Screw-on extension, can be cut to size, height 300mm	
KITJUM50	DN50 quick coupling kit	See FT 6022AC
KASP6	Kit for connection to overhead pump via DN25 compression fitting, equipped with strainer and float at suction into tank	
KRAL32-1	7m extension kit (can be cut to length if required) for OPAL POOLHOSE DN25 reinforced flexible PVC pipe, with 1" threaded compression fitting and 1" compression fitting.	
KPI-1	Discharge kit for submersible pump, connection to a 1" pump and discharge via a DN25 compression fitting, additional connection of the integrated discharge kit (quick coupling) to the 1"T	511



RAINWATER HARVESTING TANK POLYETHYLENE (PE)



	Subme	rsible pump (i	n tank)	Surface pump	Water manager	
		Watering			WC. washina machine.	
	Quick coupling	Тар	Quick connector + tap	Watering	WC, washing machine, sprinkler system	
Integrated discharge kit (included)						
	included		included			
KPI-1			1			
			<b>+</b>			
KRAL32-1		1	1	1	1	
<b>f</b> *				<b>+</b>	+	
KASP6				1	1	

**Example:** I want to integrate a submersible pump in my tank for watering the garden. I'd like to connect both to a tap and from the quick connector built into my tank.

I'll need the following options:

- Discharge kit (already included)
- KPI-1
- KRAL32-1